

1-needle, Unison-feed, Lockstitch Machine with Vertical-axis Large Hook

[Gauge for standard]

LU-1508NS LU-1508NH

(for extra heavy materials)

LU-1510N

(with automatic lubricating mechanism)

LU-1510N-7

(with automatic lubricating mechanism and automatic thread trimmer)

[Gauge for LU-2200]

LU-1509NS LU-1509NH

(for extra heavy materials)

LU-1511N-7

(with automatic lubricating mechanism and automatic thread trimmer)

2-needle, Unison-feed, Lockstitch Machine with Vertical-axis Large Hooks

[Gauge for standard]

LU-1560N

(with automatic lubricating mechanism)

LU-1560N-7

(with automatic lubricating mechanism and automatic thread trimmer)

LU-1565N

(with organized split needle bar)

[Gauge for LU-2200]

LU-1561N-7

(with automatic lubricating mechanism and automatic thread trimmer)



LU-1510N-7-0BBAA

Instantaneous change-over device for the alternate vertical movement amount: ${f DL}$ device

Bobbin thread remaining amount detecting device: **AE-10** Operation panel

Options

The basic machine and its outstanding response to the sewing of heavy materials.

JUKI's unique feed mechanism promises excellent efficiency of feed. In addition to the standard models of 1-needle and 2-needle machines, other models intended for special purposes are available, including models for extra heavy materials and one having a thread trimmer. The machine is applicable to an extended range of heavy materials for industrial use, such as cargo handling belts and containers, as well as those for general use, such as car seats, sofas and bags, thereby contributing to both improved quality and increased productivity.





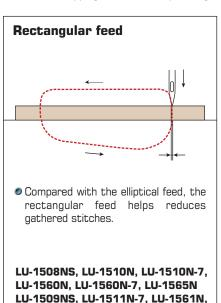
LU-1560N-7-0BBAA

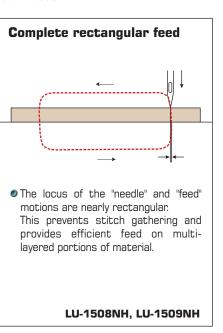
A new feed mechanism with a rectangular feeding motion prevents stitch gathering.

- The new mechanism with a rectangular feeding motion promises consistent feed of materials of all thickness without stitch gathering.
- The lower orbit of the feed dog prevents the material from flopping and reduces operating noise and vibration.

LU-1561N-7

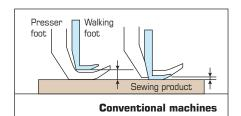
Sewing product Needle insertion timing The "needle" inserts into the fabric during the returning motion, which is likely to produce gathered stitches. Conventional machines





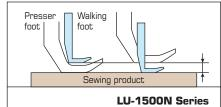
The alternating vertical movement mechanism prevents irregular stitches.

- The machine has adopted a new mechanism that does not change the ratio of alternate vertical movement of the walking foot and presser foot even when the material thickness changes.
- Even when a heavy-weight material is used, the presser foot lift does not decrease. This means that the presser foot comes into contact with the material at exactly the same time that it does when sewing lighter-weight sections of the material. As a result, the walking foot retains the material with a consistent pressure to prevent irregular stitches.



• The amount of the alternating vertical movement of the walking foot and presser foot can be adjusted up to the maximum of 6.5mm according to the height of multilayered portions of material.





Consistent seam quality.

- With the adoption of a new rectangular feed mechanism, an alternating vertical movement mechanism, and a unison feed mechanism, the machine can feed heavy materials powerfully and smoothly. Well tensed seams are consistently produced without pitch errors.
- With its maximum stitch length of 9mm, the machine can be applied to a broader range of uses.



The LU-2200 gauge type is a newly developed design.

Machines with standard gauges and those with the LU-2200 gauge are available. Select either type according to your needs. (For LU-1565N model, only the standard gauge type is available.)



Gauge for standard



Gauge for LU-2200


Higher lift of the presser foot.

 The high, 16mm (13mm for LU-1565N) presser foot lift enables easy material handling.



The highly efficient vertical-axis double-capacity hook is equipped as standard.

With the adoption of this vertical-axis doublecapacity hook, the frequency of bobbin thread changing is reduced, promising sewing work of increased efficiency.



The machine comes with a dual-tension mechanism.

LU-1508NS, LU-1508NH, LU-1510N, LU-1510N-7 LU-1509NS, LU-1509NH, LU-1511N-7

● The 1-needle type machine has adopted a dual-tension mechanism, with which the machine can support high-tension sewing with thick thread. This means that the machine produces seams of excellent quality on a broader range of materials, extending from light- to heavy-weight.



LU-1508NS

1-needle, Unison-feed, Lockstitch machine with Vertical-axis Large Hook

LU-1508NS, LU-1509NS



• The standard 1-needle type machine that delivers the basic functions and performance best suited to the sewing of heavy materials.

LU-1508NH, LU-1509NH

(for extra heavy materials)



- The maximum stitch length is 10mm. The complete rectangular feed locus enables accurate feed of extra heavy materials while preventing stitch gathering.
- With its sufficient needlebar stroke of 38mm and long 190R needle, the machine supports the sewing of extra heavy materials.
- The machine comes with an extra large steel handwheel with a diameter as large as ϕ 175.

LU-1510N

(with automatic lubricating mechanism)



- Automatic lubricating mechanism helps improve maintainability. The machine is provided with a sub oil pan and double filter to keep dust from entering the oil.
- The machine is equipped with a bottom-feed adjusting mechanism that adjusts the amount of bottom-feed while keeping the needle feed fixed. With this adjusting mechanism, the machine can prevent uneven material feed without changing stitch pitches.

2-needle, Unison-feed, Lockstitch machine with Vertical-axis Large Hooks

LU-1560N, LU-1561N

(with automatic lubricating mechanism)



- The standard 2-needle type machine that delivers the basic functions and performance best suited to the sewing of heavy materials.
- Automatic lubricating mechanism improves maintainability. The sub oil pan and double filter prevent dust from entering the oil.

LU-1565N

(with organized split needle bar)





- The organized split needle bar mechanism makes it possible to stop or reset the left or right needle by operating a one-touch utility lever.
 - The machine produces neatly finished stitches at corner parts of the material.

Improved operability.

- The stitch length can be easily selected by the stitch dial.
- The machine is provided with many improved features that offer enhanced operability such as an easy-to-observe area around the needle, placement of the bobbin winder on the front face of the machine arm, and a large handwheel (ϕ 160).
- A knee-lifter mechanism is built in the bed. This reduces the pressure required to operate the knee-lifter and facilitates setup. (Machines equipped with automatic thread trimmer are excluded.)
- The machine is full-open-type top design makes it possible to fully open the top of the machine arm. Thanks to this design, adjusting works can be done without tilting the machine head.
- The machine is equipped as standard with a safety clutch for preventing hook breakage. Reset work can be done simply by pressing a button.



1-needle, Unison-feed, Lockstitch Machine with Vertical-axis Large Hook (and automatic lubricating mechanism and automatic thread trimmer)

LU-1510N-7. LU-1511N-7



LU-1510N-7-0BBAA

2-needle, Unison-feed, Lockstitch Machine with Vertical-axis Large Hooks (and automatic lubricating mechanism and automatic thread trimmer)

LU-1560N-7. LU-1561N-7



LU-1560N-7-0BBAA

Instantaneous change-over device for the alternate vertical movement amount: **DL device**Bobbin thread remaining amount detecting device: **AE-10**Operation panel

Options

The area around the needle entry is designed to be easily observed.

Since the needle thread tension-release solenoid is fitted on the rear face of the machine head, the area around the needle entry and one-touch type reverse feed button is easily viewable. This substantially contributes to improved operability.



Thread trimming without fail.

• The machine leaves a shorter needle thread after thread trimming, improving thread consumption efficiency. With a rigid knife and improved cam shape, the thread trimmer cuts thread as thick as #5 without fail.



The walking foot and presser foot's alternating vertical movement can be set and changed with ease.

- The vertical strokes of the presser foot and walking foot (their alternating vertical movement) can be easily changed using a large dial mounted on the top surface of the machine head.
- In addition the sewing speed is automatically adjusted with the set value. With this feature, ideal sewing conditions are maintained at all times.
- The machine is equipped with an instantaneous changeover device for

alternating the vertical movement amount of the walking foot and presser foot, which demonstrates its capability for processes involving sewing products with a lot of multi-layered portions.



A helpful automatic reverse feed function is provided as standard.

- With just a light press on the onetouch type reverse feed button, reverse feed stitching is actuated. Furthermore if a suspended ruler is attached on the machine or a 3dimensional sewing product is sewn, the button can be shifted upward to prevent interruption.
- The auto-lifter (pedal switch type) helps to increase efficiency by reducing operator fatigue.





Bottom-feed micro-adjustment mechanism is provided as standard. (LU-1510N-7, LU-1511N-7)

• The 1-needle type machine is equipped with a bottom-feed micro-adjustment mechanism with the needle feed amount fixed. This helps prevent irregular stitches which are free from pitch errors.

For the machines without automatic thread trimmer LU-1508NS, LU-1508NH, LU-1510N, LU-1560N, LU-1565N, LU-1509NS, LU-1509NH, LU-1561N

Pneumatic auto-lifter

Tuno	Part No.	Switc	h type	Air regulator		
Туре	Part No.	Knee switch type	Pedal switch type	Not provided	Provided	
AK-134A	40025686	0	_	0	_	
AK-134B	40025687	_	0	0	_	
AK-134C	40025688	0	_		0	
AK-134D	40025689	_	0		0	

Combination of optional devices

Combination	Pneumatic auto-lifter	Automatic reverse feed function
Automatic reverse feed function	_	0
Pneumatic auto-lifter	AK-134C	_
Priedriacic adto-litter	AK-134D	_
Pneumatic auto-lifter +	AK-134A	0
Automatic reverse feed function	AK-134B	0

Automatic reverse feed function

Part No.	Remarks
40034306	Provided with air regulator

- *To use auto-lifter and reverse feed stitching device in combination, select AK-134A or AK-134B.
- *Excluding LU-1565N model.

For the machines with automatic thread trimmer LU-1510N-7, LU-1560N-7, LU-1511N-7, LU-1561N-7

Instantaneous change-over device for the alternate vertical movement amount (DL device).

Part No.	Remarks
40025683	[DL22 (C kit)] for installed after the setup of the machine

- For sewing processes that handle heavy materials or multi-layered parts of material, the alternating vertical movements of the walking foot and presser foot can be quickly set to maximum by pressing the DL switch. The result is beautiful seams free from gathered stitches.
- The machine is provided with both hand switch and knee switch.



• 3-pedal unit PK75 Part No.: GPK-750000A0

 Highly operable 3-pedal unit for standing work.



Bobbin thread remaining amount detecting device: AE-10

Part No.	Part name	Applicable models	Remarks
40029101	AE-10 (Kit A)	LU-1510N-7, LU-1511N-7	For installed after the
40029102	AE-10 (Kit B)	LU-1560N-7, LU-1561N-7	setup of the machine

- The bobbin thread remaining-amount detecting device warns the operator with a buzzing sound and lamp indication of the time for bobbin thread replacement. This allows the operator to concentrate on sewing work without concern for the remaining amount of bobbin thread. Since the device directly detects the bobbin thread amount remaining, cumbersome setting is no longer required regardless of the material, thread and process.
 - *The AE-10 cannot be attached to the conventional LU-1510-7 and LU-1560-7 models.



Suspended ruler H152

Part No.	Parts names	
MAH-152010A0	Suspended ruler (asm.)	
SS-7151610SP×2	SP×2 Screw	
WP-0621016SD×2	Washer	
WS-0610002KN×2	Spring washer	



Piping holder (for 1-needle machines)

Part No.	Core dia. (mm)
MAY-BL6B10A0	6~10
MAY-BL6B20A0	2~5



WHEN YOU PLACE ORDERS

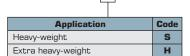
LU1510N

Gauge for standard

LU1508N

● 1-needle

(without automatic thread trimmer)



(with automatic thread trimmer)

			75	=	
Pneumatic	Code	DL device	Code		Option
auto-lifter	Coue	Not provided	Z		Not provided
Pedal switch type (AK-132B)	В	Provided	A		AE-10 (Bobbin thread remaining amount detecting device)

z

Α

●2-needle

(without automatic thread trimmer)

	Needle gauge	Code		Needle ga	uge	C
	4.8mm (3/16")	D		4.8mm (3	/16")	
	6.4mm (1/4")	F		6.4mm (1	/4")	
	7.9mm (5/16")	Н		7.9mm (5	/16")	
	9.5mm (3/8")	K				
	12.7mm (1/2")	L				
1111	560N		· I	LU150	351	N
					-	

rj	(WICH	automatic thr	eau trii	nme
edle gauge Code		Needle gauge	Code	Pr

	Needle gauge	Code		Pneumatic auto-lifter Code	
	4.8mm (3/16")	D		Pedal switch type	
	6.4mm (1/4")	F		(AK-134B)	
	7.9mm (5/16")	Н			
	9.5mm (3/8")	K			
	12.7mm (1/2")	L			
_	J1560N		'C		
	DL device	Code		Option	Code
	Not provided	Z		Not provided	Z
	Provided	A		AE-10 (Bobbin thread remaining	Λ

amount detecting device)

Presser foot	Code
Standard	S
Center guide	A*

^{*}For the gauge groups H, K and L only, the presser foot group A (equipped with center guide) can be selected.

— Needle gauge correspondence table —

(1) The needle gauges marked with a circle () in the table below are prepared as optional parts (separately available).

(2) The needle gauges marked with a circle o are selectable at the time the order is placed.


● LU-1560N Series

Model	Needle gauge	3.2mm (1/8")	4.8mm (3/16")	6.4mm (1/4")	7.9mm (5/16")	9.5mm (3/8")	12.7mm (1/2")	15.9mm (5/8")	19.1mm (3/4")	22.2mm (7/8")	25.4mm (1")	28.6mm (1-1/8")	31.8mm (1-1/4")
name	Code	_	D	F	Н	K	L	_	_	_	_	_	_
LU-15	60N	0	0	0	0	0	0	0	0	0	0	0	0
LU-15	60N-7	0	0	0	0	0	0	0	0	0	0	0	_
LU-15	65N	_	0	0	0	0	0	_	_	_	_	_	_

Gauge for LU-2200

● 1-needle

(without automatic thread trimmer)




(with automatic thread trimmer)

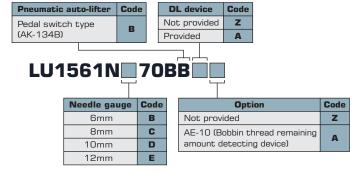
LU1511N/UBB										
Pneumatic	Code	DL device	Code		Option	Code				
auto-lifter	Coue	Not provided	Z		Not provided	Z				
Pedal switch type (AK-132B)	В	Provided	A		AE-10 (Bobbin thread remaining amount detecting device)	A				

•2-needle

(without automatic thread trimmer)



(with automatic thread trimmer)



Needle gauge correspondence table —

(1) The needle gauges marked with a circle (\bigcirc) in the table below are prepared as optional parts (separately available).

(2) The needle gauges marked with a circle are selectable at the time the order is placed.

● LU-1561N Series

Model name	Needle gauge	4mm	6mm	8mm	10mm	12mm	14mm	16mm	18mm	20mm	22mm	24mm	26mm	30mm
	Code	_	В	С	D	Е	_	_	_	_	_	_	_	_
LU-15	61N	0	0	0	0	0	0	0	0	0	0	0	0	0
LU-15	61N-7	0	0	0	0	0	0	0	0	0	0	0	0	0

[1-needle, Unison-feed, Lockstitch Machine with Vertical-axis Large Hook]

Model name	LU-1508NS, LU-1509NS	LU-1508NH, LU-1509NH	LU-1510N	LU-1510N-7, LU-1511N-7				
iviodei name	-	_	-	With automatic thread trimmer				
Application	Heavy-weight	Extra heavy-weight	Heavy-	-weight				
Max. sewing speed	2,500rpm	2,000rpm	2,500rpm	3,000rpm				
Max. stitch length	9mm (forward/backward)	10mm (forward/backward)	9mm (forwa	rd/backward)				
Needle bar stroke	36mm	mm						
Lift of the presser foot	By h	By hand: 9mm, Auto: 16mm						
Auto-lifter			Provided as standard (pneumatic auto-lifter: AK-132B)					
Alternating vertical movement		2.5~6.5mm		1∼6.5mm				
Dial for adjustment of alternating vertical movement		-		Provided as standard				
Thread take-up		Slide t	суре					
Hook		Vertical-axis doub	le-capacity hook					
Needle (at the time of delivery)	135×17 (Nm160) Nm125~Nm180	Standard 190R or 135×17 (Nm160) Nm125~Nm200		×17 125~Nm180				
Thread	#30~#5, B46~B138, Nm=60/3~20/3	#20~#1, B69~B207, Nm=40/3~8/3	B46~B138, //3~20/3					
Locus of feed	Rectangular feed	Complete rectangular feed	Rectang	gular feed				
Needle thread tension box	Dual-tension method							
Bottom-feed micro-adjustment mechanism	-	as standard						
Pitch changing method		By o	dial					
Bobbin thread winder		Built on the n	nachine head					
Knee-lifter mechanism		_						
Safety mechanism		with the push of a button)						
Lubrication	Centralized oil wick lubri	omatic						
Lubricating oil	JUKI New Defrix Oil No.2 (equivalent to ISO VG32)							
Distance from needle to machine arm	255mm							
Bed size	517mm×178mm							
Weight of the machine head	42.5kg	44.5kg	43kg	48kg				
Automatic reverse feed function		Provided as standard						
Compressed air and air consumption		0.5MPa {5kg/cm ² } • 0.3N\(\ell\)/min						
Power requirement		Single-phase 100~120V, 220~240V 3-phase 200~220V, 220~240V						
Power consumption				550VA				

[2-needle, Unison-feed, Lockstitch Machine with Vertical-axis Large Hooks]

Model name	LU-1560N	LU-1561N	LU-1560N-7	LU-1561N-7	LU-1565N			
iviouei fiante	-	With organized split needle bar						
Application								
Max. sewing speed		2,50	Orpm		2,000rpm			
Max. stitch length		9mm (forward/backward)						
Needle bar stroke		36	mm		33.4mm			
Lift of the presser foot	By hand: 9mm, By	knee: 16mm (max.)		n, Auto: 16mm	By hand: 9mm, By knee: 13mm (max.)			
Auto-lifter	Opt	tion		s standard -lifter: AK-134B)	Option			
Needle gauge	4.8mm, 6.4mm, 7.9mm, 9.5mm, 12.7mm (3/16, 1/4, 5/16, 3/8, 1/2)	6mm, 8mm, 10mm, 12mm	4.8mm, 6.4mm, 7.9mm, 9.5mm, 12.7mm (3/16, 1/4, 5/16, 3/8, 1/2)	6mm, 8mm, 10mm, 12mm	4.8mm, 6.4mm, 7.9mm (3/16, 1/4, 5/16)			
Organized split needle bar		-	_		Provided as standard			
Alternating vertical movement	2.5~6	6.5mm	1~6	.5mm	2.5~6.5mm			
Dial for adjustment of alternating vertical movement	-	-	Provided a	s standard	_			
Thread take-up	Slide type							
Hook	Vertical-axis double-capacity hook							
Needle (at the time of delivery)		25~Nm180						
Thread		m=60/3~20/3						
Locus of feed			Rectangular fe	eed				
Needle thread tension box	Single-tension method							
Pitch changing method	By dial							
Bobbin thread winder								
Knee-lifter mechanism	Built on the r	Built on the machine head						
Safety mechanism		กา)						
Lubrication		By an oiler (hook: automatic)						
Lubricating oil	JUKI New Defrix Oil No.2 (equivalent to ISO VG32)							
Distance from needle to machine arm	255mm							
Bed size	517mm×178mm							
Weight of the machine head	45kg		5′	1kg	45kg			
Automatic reverse feed function	Option			s standard	_			
Compressed air and air consumption	_		, ,	n ² } • 0.3N <i>l</i> /min	-			
Power requirement	-	-		0~120V, 220~240V 220V, 220~240V	_			
Power consumption	-	_	55	OVA	_			

 $lacktrianglediscrete{1}{\bullet}$ To order, please contact your nearest JUKI distributor.







JUKI CORPORATION HEAD OFFICE



8-2-1, KOKURYO-CHO, CHOFU-SHI, TOKYO 182-8655, JAPAN PHONE: (81) 3-3480-2357, 2358 FAX: (81) 3-3430-4909 http://www.juki.com

 $\boldsymbol{\ast}$ Specifications and appearance are subject to change without prior notice for improvement.

 $\ensuremath{\bigstar}$ This catalogue prints with environment-friendly soyink on recycle paper.

 * Read the instruction manual before putting the machine into service to ensure safety.